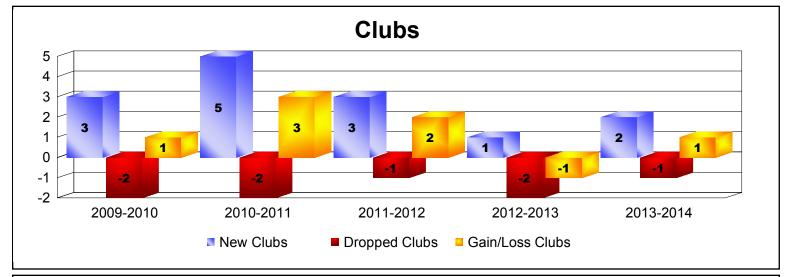
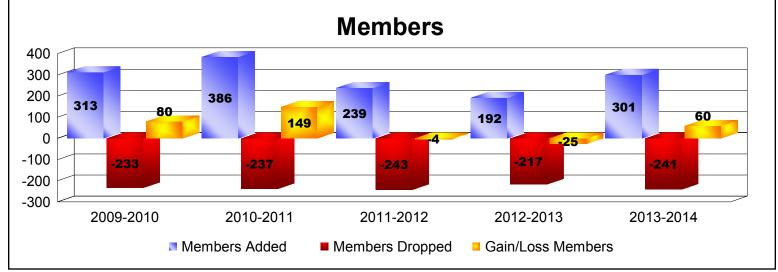
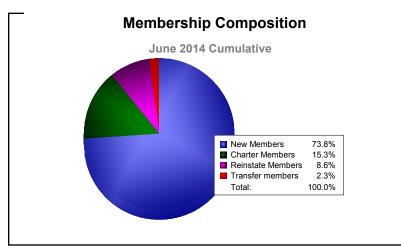
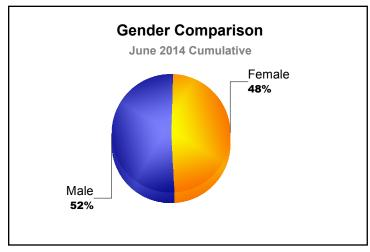
District H 3 As of June 2014 Cumulative

Year	New Clubs	Dropped Clubs	Gain/ Loss Clubs	New Members	Charter Members	Reinstate Members	Transfer Members	Total Member Added	Total Members Dropped	Gain/ Loss Members
2009-2010	3	-2	1	212	76	22	3	313	-233	80
2010-2011	5	-2	3	222	119	33	12	386	-237	149
2011-2012	3	-1	2	117	76	32	14	239	-243	-4
2012-2013	1	-2	-1	154	14	21	3	192	-217	-25
2013-2014	2	-1	1	222	46	26	7	301	-241	60
Average	3	-2	1	185	66	27	8	286	-234	52









MBR0065 Page 1 of 1 9/2/2014 12:29:10PM